Muance

SURFACES

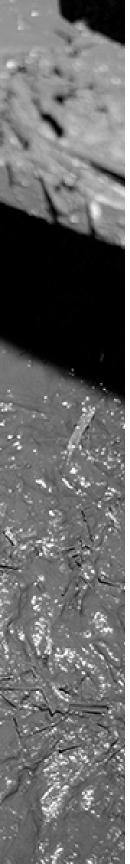




ABOUT NUANCE STUDIO

Welcome to Nuance Studio, the pinnacle of luxury concrete design.. At Nuance Studio, we believe that luxury is not just seen—it's experienced. We've taken Concrete material often associated as a basic construction material and transformed it into something truly extraordinary. Our state-of-the-art production facilities ensure that each product, whether it's wall panels or bespoke furniture, meets the highest standards of quality and finesse. Experience the future of luxury with Nuance Studio





LITHEOZ CONCRETE

Litheoz concrete is revolutionizing the industry by offering features far beyond conventional concrete. Engineered with advanced technology, Litheoz can be custom-molded into various forms and homogeneously pigmented to achieve a diverse range of colors and textures. Developed through intricate processes and balanced formulations rooted in German technology, Litheoz has become a game-changer in the world of concrete. As an Ultra High Performance Fiber Reinforced Concrete, Litheoz redefines the potential of concrete, merging cutting-edge technology with unparalleled aesthetic appeal. Discover how Litheoz sets a new standard in concrete design and innovation.

CONTENTS



FLAT SERIES	001
NATURAL	003
POROUS	007
TRAVERTINE	011
DISTRESSED	015



DESIGNER SERIES	021
FIBONACCI	023
FUJI	029
MORSE	035
MOBIUS STRIPS	041
CUBOS	047
BARADO	053
SWAVE	059
SQUAMA	065



FLUTED SERIES	071
DORIC	073
PALARIC	079
CONFINI	085
RIBBED	091



BENDT SERIES	097
PEEL RT	099
PEEL SQ	105
HUMP	111



INNOVATION SERIES 117
TRANSLUMIERE 119
LINEA REFLECTIVE 125
MEGAHOUND 133
WOODEN 139




ILLUMINATE SERIES 145

HALO ECLIPSE 147

VERTIGLOW 153

FLAT







Introducing Flat
Litheoz Concrete Wall
Panels, the epitome
of modern elegance
and versatility for both
interior and exterior
design projects.

NATURAL

Sleek and minimalist design effortlessly complements any architectural style, from contemporary chic to industrial charm. Reflecting the true aesthetics of concrete, the mottling tones, shade variations, and naturally occurring pinholes enhance the unrefined presence of the Natural Textures offered by Nuance Studio.

















Small pores and bug holes here and there without any consistent number make the Porous textured flat panels by Nuance Studio the minimal aesthetic standout texture.















Discover the timeless allure of Travertine Wall Panels, leaving a captivating charm to both indoor and semi-indoor spaces. Crafted with meticulous attention to detail, these panels feature elements and holes strategically integrated into their texture during manufacturing, evoking an organic, unrefined aesthetic that seamlessly harmonizes with contemporary design motifs.

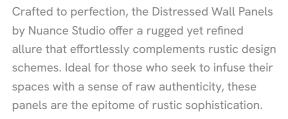


















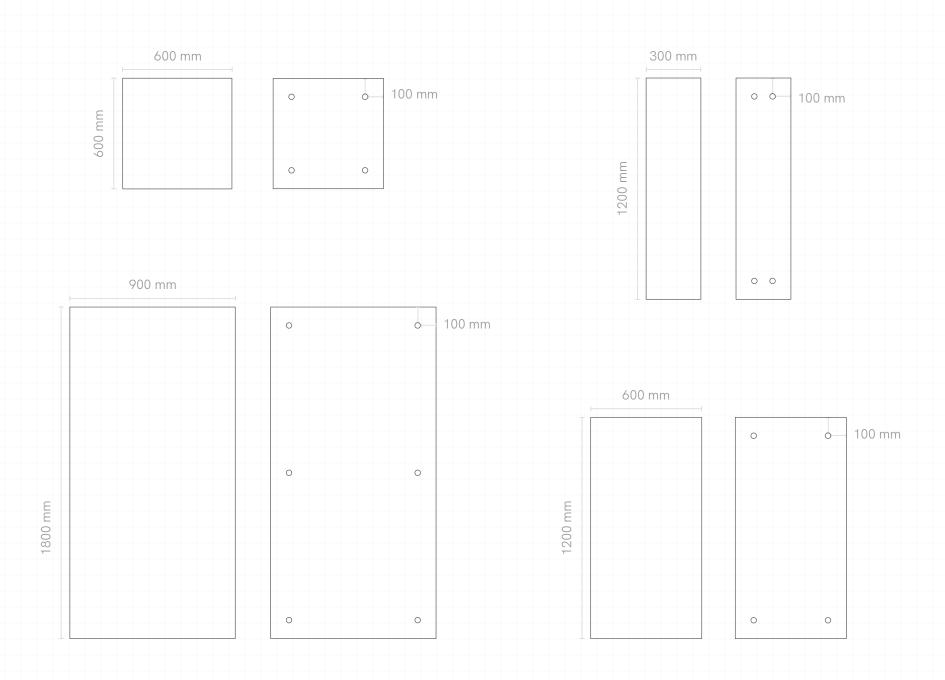







DIMENSIONS


MODULES




INSTALLATION PATTERNS

		0							
0			0				0		
0			0			0			
	+				٠				
		0						0	
0			0						
0			0	- 0		0	0		





ı,										
	0	0	0	۰	0	٥	0	0 0		0
	0	٠		٠		۰	0		1	0
	0	0	0 0	۰	0	٥	0	0 0		0
	0	۰	0 0	۰	0	۰	0	0 0		0
										0
		٠		٠		۰			Ī	0
	0	۰	0 0	۰	0	۰	0	0 0		0
	0	0		۰	0	٥	0	0 0		0
1										
1	0	0	0 0	۰	0	0	0	0 0	1	0
-		۰		٠		۰				0
	0					0				0





Step into a realm where concrete transcends its conventional boundaries, emerging as a symbol of opulence and sophistication. Each panel in our Designer Series is a masterpiece of design ingenuity, meticulously curated to exude an aura of exclusivity and prestige.







Designer: Saif Faisal

Indulge in the allure of Fibonacci Series
by Nuance Studio, where each installation
transcends mere functionality to become a
symphony of visual delight. Derived from the
revered Fibonacci principle, each panel's width
embodies timeless perfection, lending a touch of
divine proportion to your surroundings.











Experience the perfect blend of form and function with the Fibonacci Series, where every installation is a testament to luxury and refined taste.



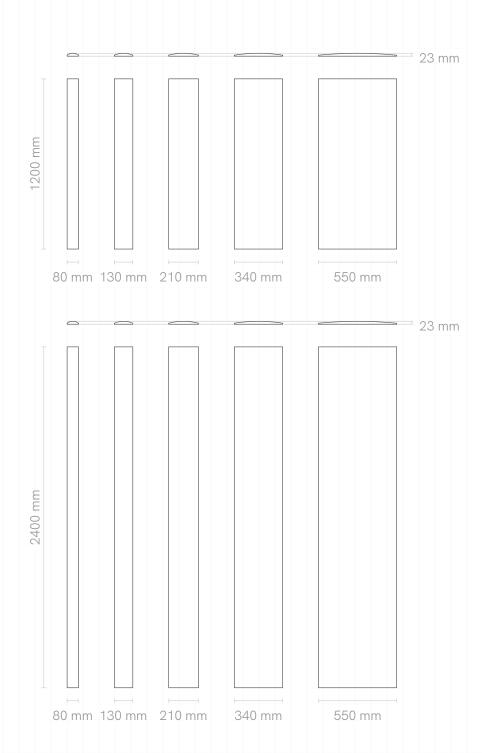







DIMENSIONS

MODULES





Experience the sublime elegance of our Mount Fuji Inspired Wall Panel Collection, meticulously crafted to evoke the poetic reflections of Japan's iconic landmark. Drawing inspiration from the serene beauty of Mount Fuji's reflection in the five lakes and the timeless artistry of Katsushika Hokusai's Ukiyo-e paintings, each panel captures the essence of nature's majestic allure.






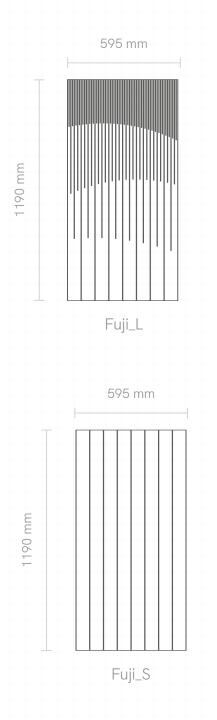
Designer: Saif Faisal

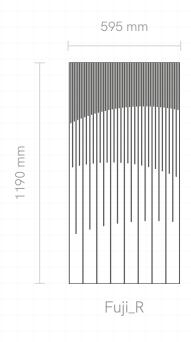








These designer wall panels offer a perfect harmony of texture, depth, and visual appeal, making them an unparalleled choice for spaces seeking sophistication and a connection to nature's majestic allure.

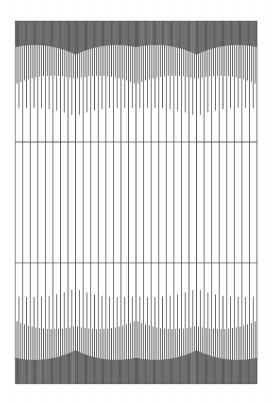


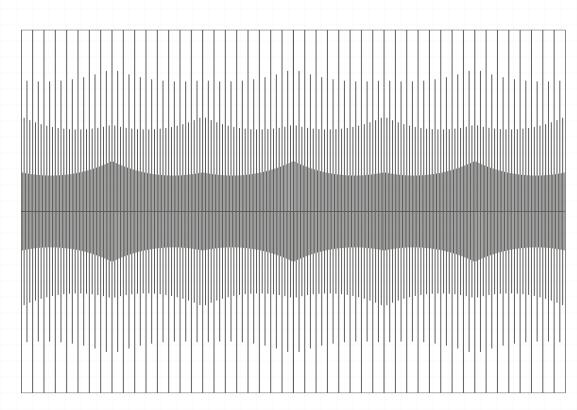


















Introducing Morse Code Concrete Wall Panels: where simplicity meets sophistication in the language of geometry. Inspired by the elemental components of design - the point and the line - these panels speak volumes with minimalist elegance.

Much like Morse code, they communicate with subtle precision, offering a tasteful addition to any interior or exterior space.




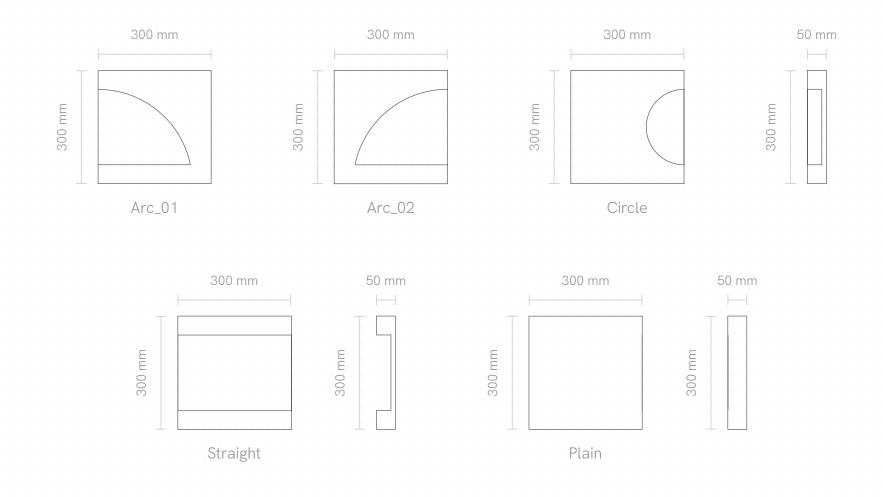
Designer: Purple Ink Studio

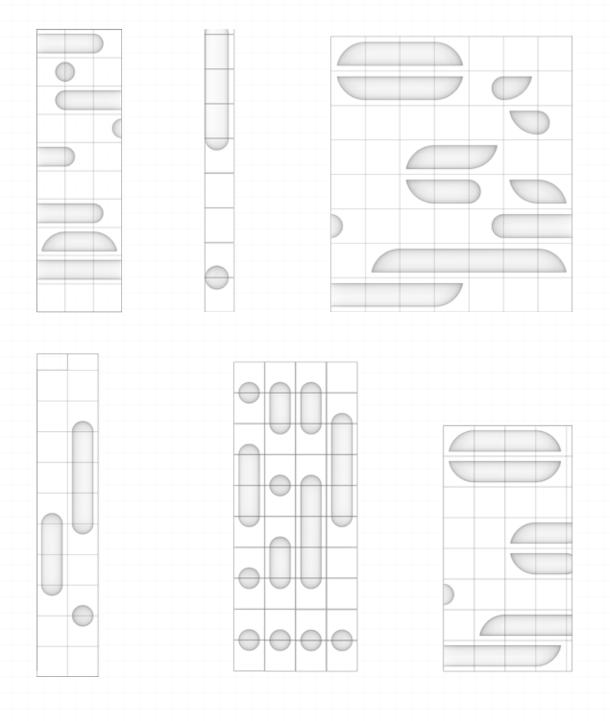



Imagine if walls could narrate their stories. With Morse Wall Panels, they'd whisper tales of timeless design and understated beauty.














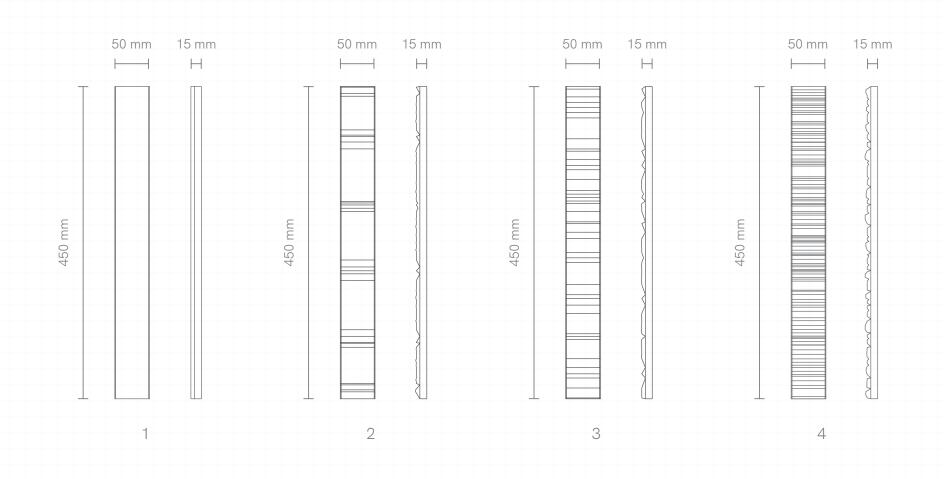


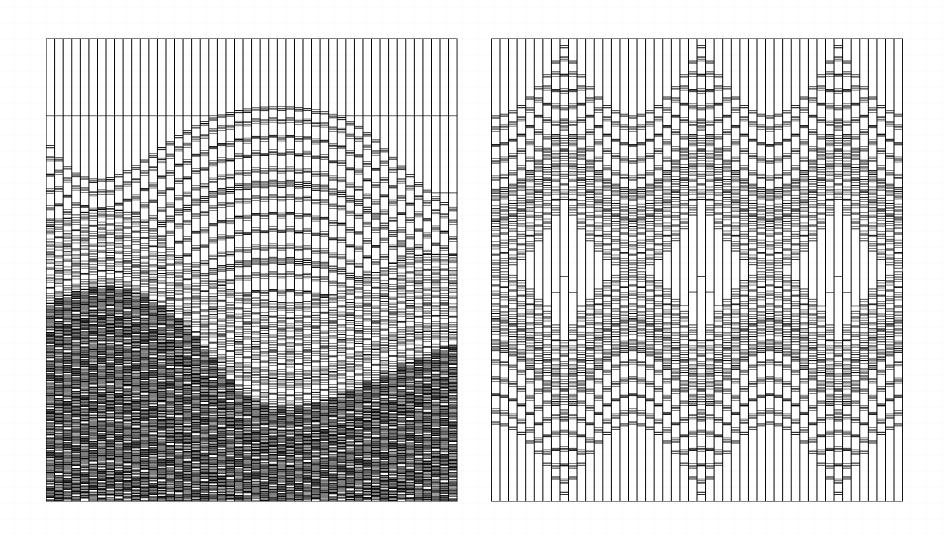





Beyond its aesthetic allure, the Mobius Strip panel resonates deeply with the rhythm of modern existence. It serves as a poignant reminder of how easily we lose ourselves in the currents of time and distraction, caught up in the perpetual motion of contemporary life.















Designer: Diego and Leonardo (Argentina)

Cubos Wall Panel is a harmonious fusion of sophistication and versatility. Crafted with meticulous attention to detail, this minimalist masterpiece features a singular element infinitely repeated, creating a timeless aesthetic that seamlessly integrates into any space.

Inspired from the geometric cubes, the Cubos by Nuance Studio is an innovation.







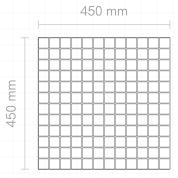


With its linear volumes, this panel offers unparalleled adaptability, allowing for endless creative possibilities. Whether employed as a single unit or in multiples, its sleek design adds a touch of modern elegance to any project, elevating the ambiance with understated refinement.

MODULES








22 mm
$$\perp$$
 = 12 mm

1D

2D


0D





ARADO

Introducing BARADO: Our Designer Geometric Wall Panel, a pinnacle of elegance and versatility. Crafted with minimalist precision, BARADO seamlessly integrates into any space, creating a sophisticated ambiance with a delicate interplay of light and shadow.




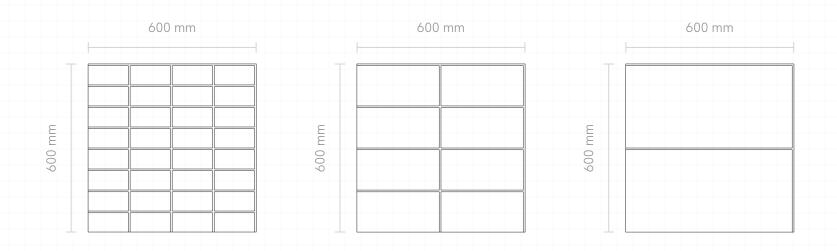




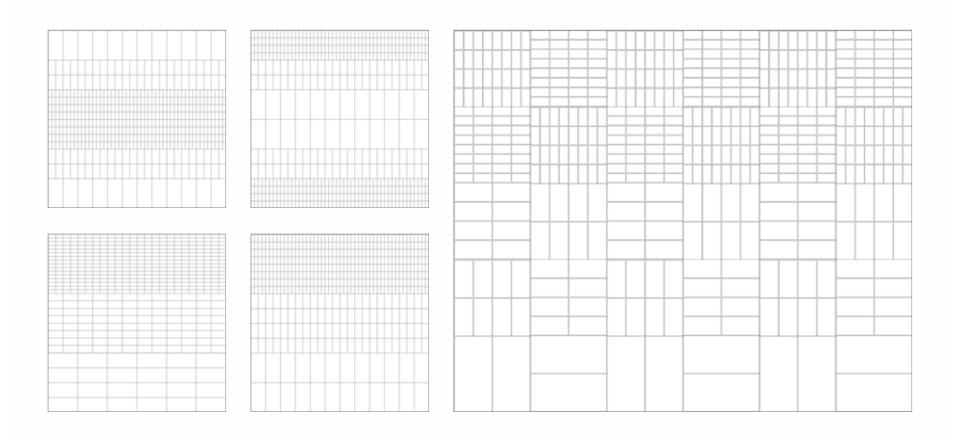
Designer: Diego and Leonardo (Argentina)











SWAVE

Swave wall panels by Nuance Studio epitomizes elegance with a natural, orthogonal line pattern achieved through innovative spatial transformation. This decorative module is perfect for both residential and commercial applications, offering a sophisticated touch to any living room or modern facade.

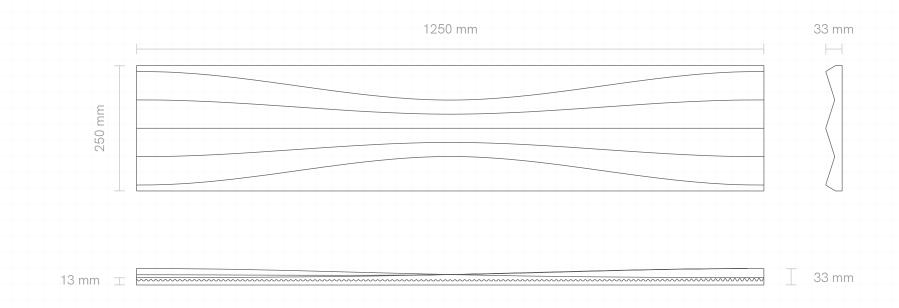










Its unique character ensures a distinct visual appeal, while its user-friendly nature allows even novices to create stunning patterns effortlessly. The Swave design provides endless possibilities, making it an excellent choice for those seeking to elevate their spaces with a premium, versatile aesthetic.









Squama, a nature-inspired biophilic designer wall panel, is crafted from premium Litheoz Concrete. This luxurious panel mimics organic patterns, bringing the tranquility of nature indoors.

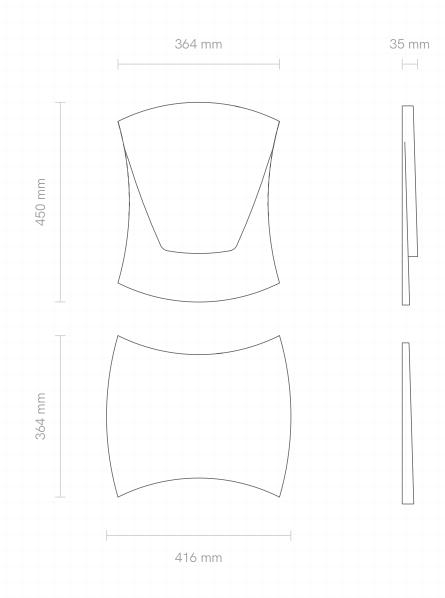
Perfect for upscale interiors, Squama seamlessly blends durability with aesthetic elegance, transforming spaces into serene sanctuaries. Ideal for residential and commercial applications, Squama enhances any environment with its unique, eye-catching design, making it a sought-after choice for discerning designers and architects.






Perfect for upscale interiors, Squama seamlessly blends durability with aesthetic elegance, transforming spaces into serene sanctuaries. Ideal for residential and commercial applications, Squama enhances any environment with its unique, eye-catching design, making it a sought-after choice for discerning designers and architects.

MODULES







FLUTED SERIES


Step into a realm where concrete transcends its conventional boundaries, emerging as a symbol of opulence and sophistication. Each panel in our Designer Series is a masterpiece of design ingenuity, meticulously curated to exude an aura of exclusivity and prestige.

DORIC

Elevate your space with the Doric Series, a masterpiece inspired by the classical Greek design language.

Crafted to embody the essence of noble sobriety and primitive simplicity, these panels pay homage to the distinctive characteristics of the Doric order's shaft.











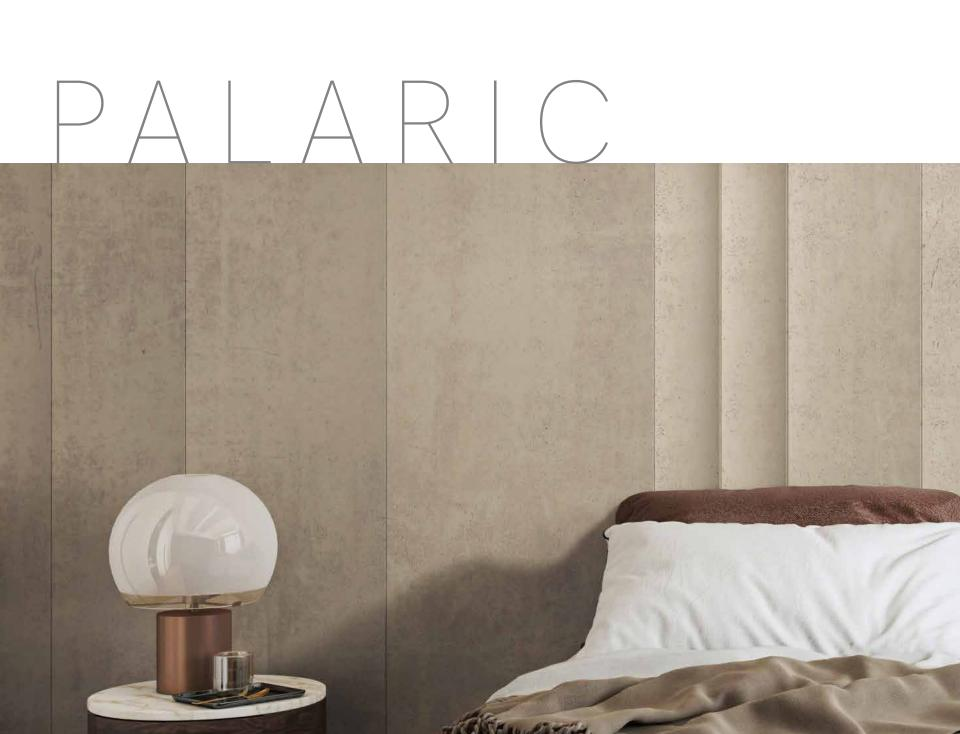
Imbued with values of purity and trustworthiness, the Doric wall panels transcends trends, offering a timeless allure that resonates in both indoor and outdoor environments. From sleek interiors to elegant outdoor spaces, this series empowers designers to infuse the aesthetic appeal of concrete into every corner.

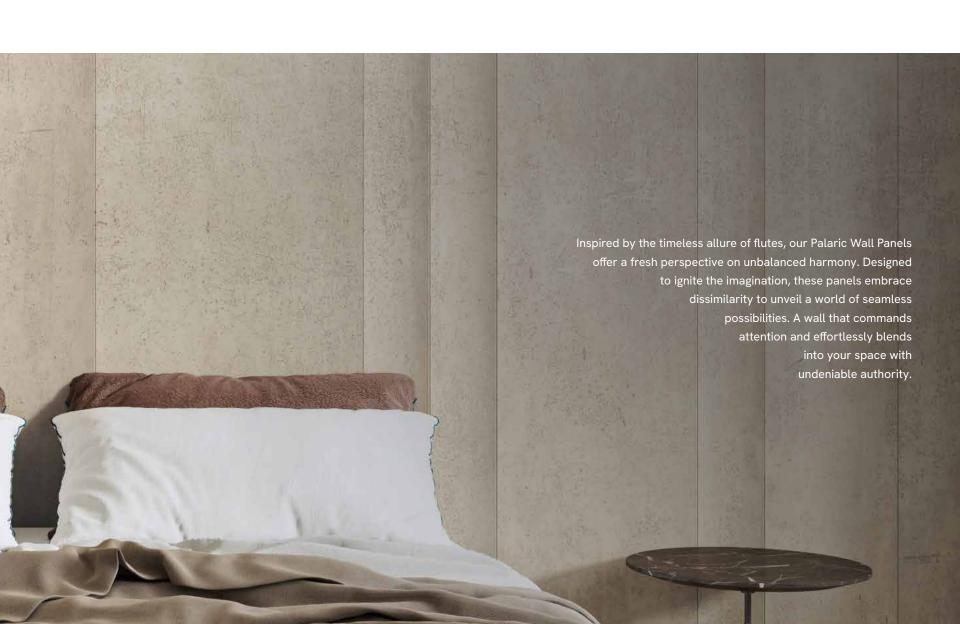


MODULES










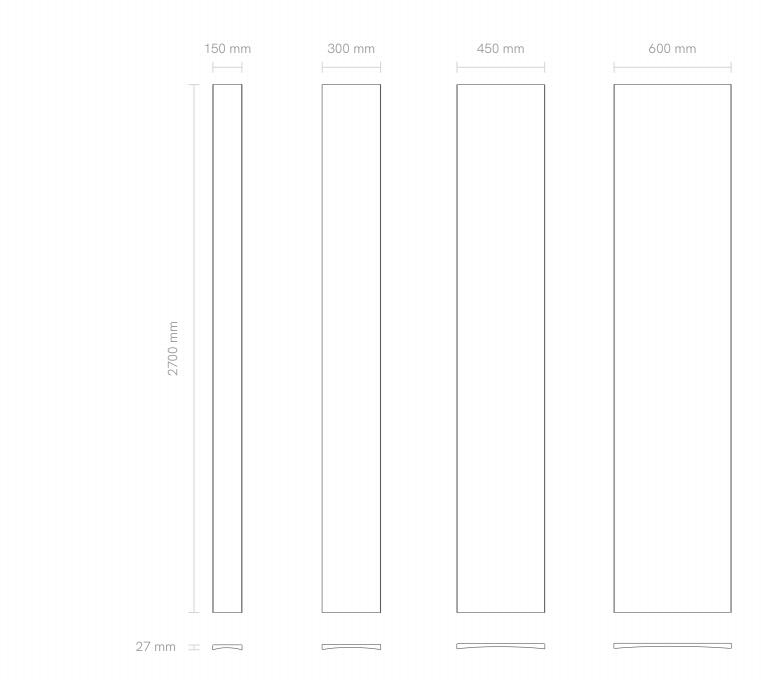






Embrace the allure of unconventional luxury with Palaric Wall Panels. Elevate your space with minimalistic sophistication and unparalleled elegance.

MODULES










Simplicity is the epitome of beauty. For those who appreciate aesthetics, the clean and minimal design of Confini speaks volumes.

Yet, its appeal extends far beyond, captivating all who encounter it.










Crafted with simple thin fluted straight lines, Confini wall panels are a delight to both the visual and touch senses. This series offers a subtle enhancement to your living space, seamlessly integrating without overpowering the existing aesthetic.

MODULES



__ 8 mm






Crafted at the intersection of geometric precision and computational creativity, these panels epitomize the essence of parametric design. Each panel is a testament to meticulous craftsmanship, sculpted with algorithmic finesse to seamlessly blend raw, natural allure with contemporary architectural finesse.



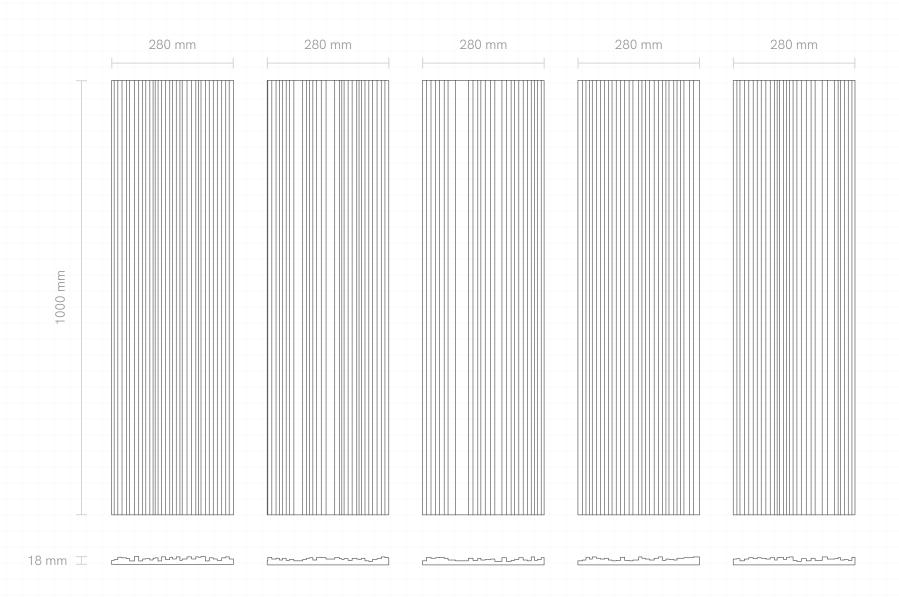
Behold as light dances upon the intricate contours and protuberances, orchestrating a mesmerizing play of shadows and highlights. Every ripple, every curve, whispers tales of elegance and sophistication, making a bold statement in any space.








MODULES





BENDT SERIES

Illuminate your surroundings with soft, ambient lighting, and watch as the Bendt series comes to life, casting enchanting shadows that dance along its curved surface. It's not just a wall panel; it's a statement of contemporary artistry and timeless design.


Elevate your interior decor effortlessly with the Bendt series, where every curve tells a story of innovation and style.





Experience a wall that resonates with a peel-off effect with the Peel_Rt (Rectangle) wall panels. The design adds up a character to the walls embracing accent lighting.

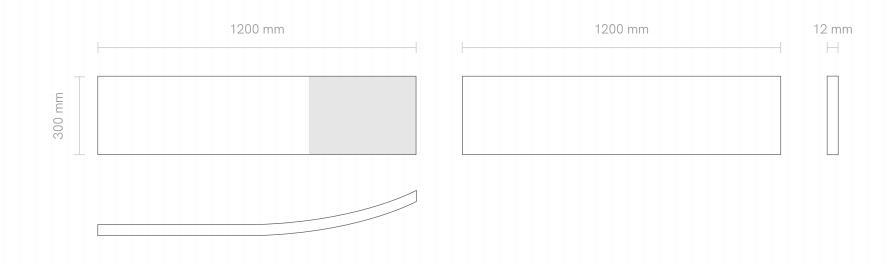
Achieve an ideally premium look with the smooth bend and finesse of the Peel_Rt handcrafted by Nuance Artisans.

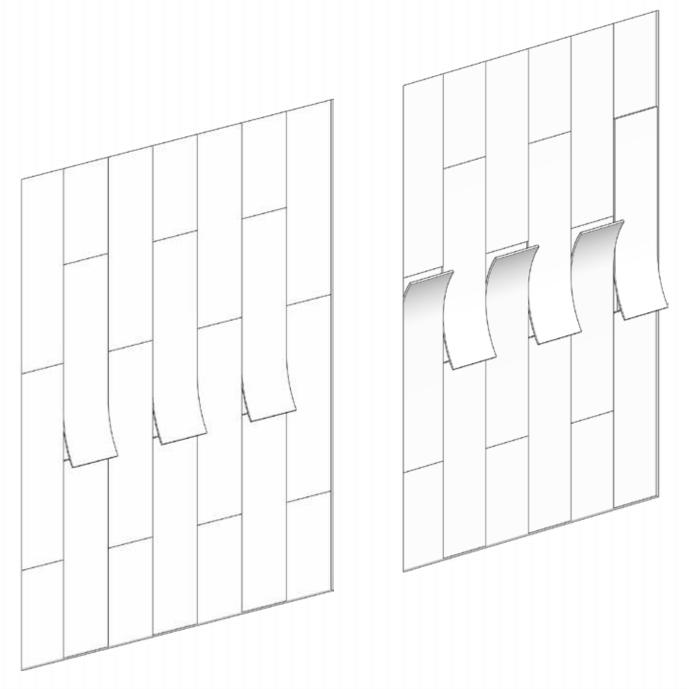




Ebis venditatquo consequ asperciet aut ute poriones ut est ea aut laborpo repedio officipiciis untem sit ad magnatem naturiorem










ELSQ

Shapes and size variations are important for your indoors to develop a premium look and feel.

Embrace Peel_Sq (Square) wall panels crafted with ultimate artistry and perfection to ensure a quality finesse like never before.

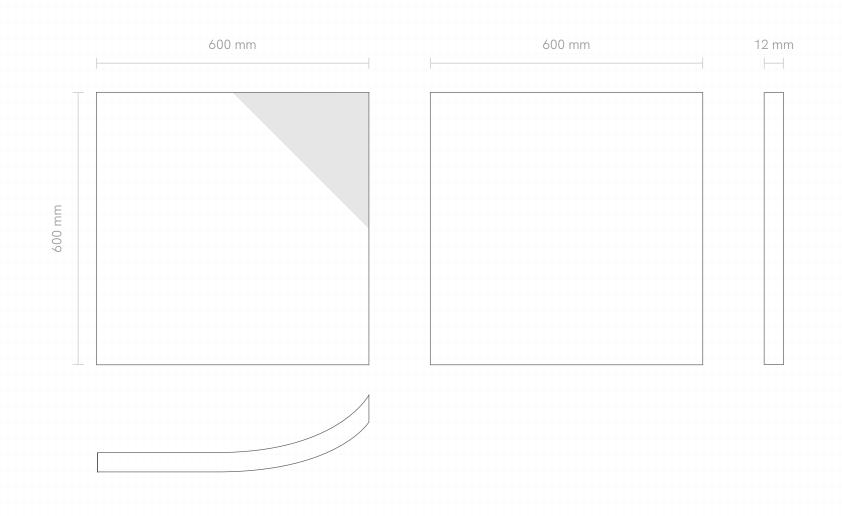


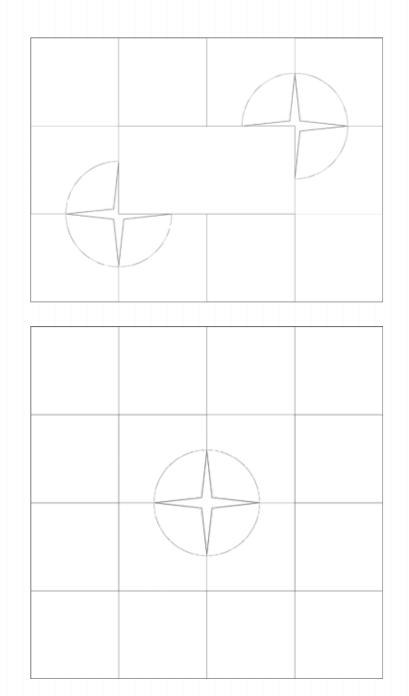


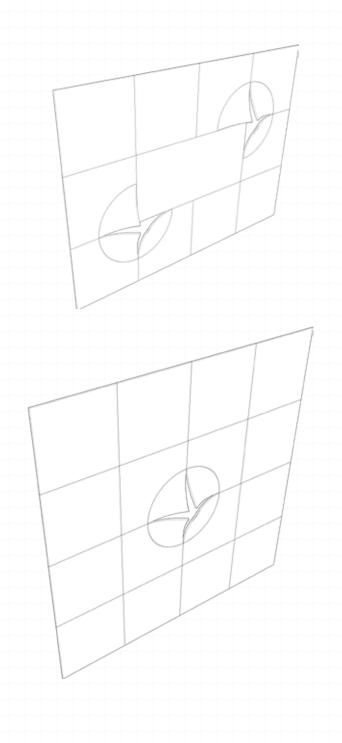





Combine the panels with others and ambient lighting to achieve a sophisticated and luxurious experience.

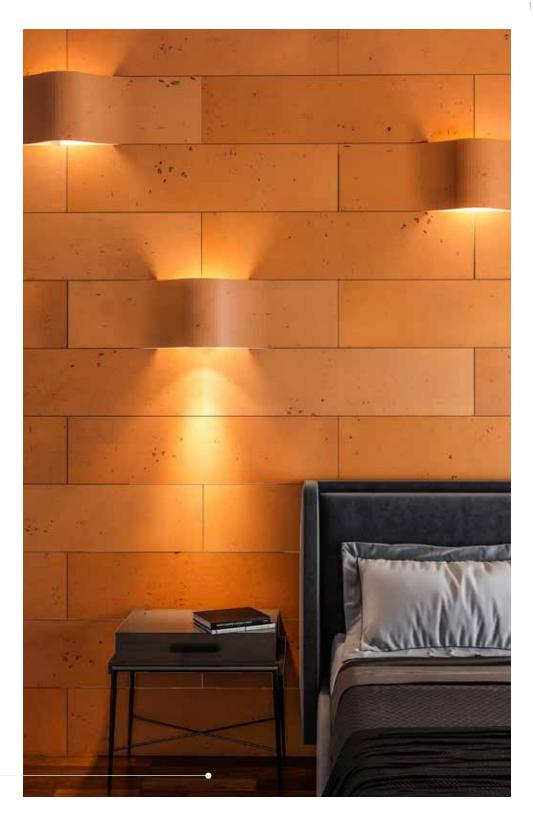








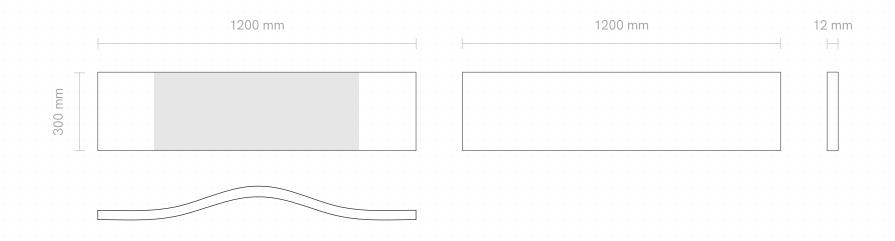
Elevate walls with the smooth waves formed by the Hump wall panels by Nuance Studio. Allow your space to add an ambient inspiration from nature itself, as the finesse of Hump wall panels change the ordinary walls to luxurious extravaganza.

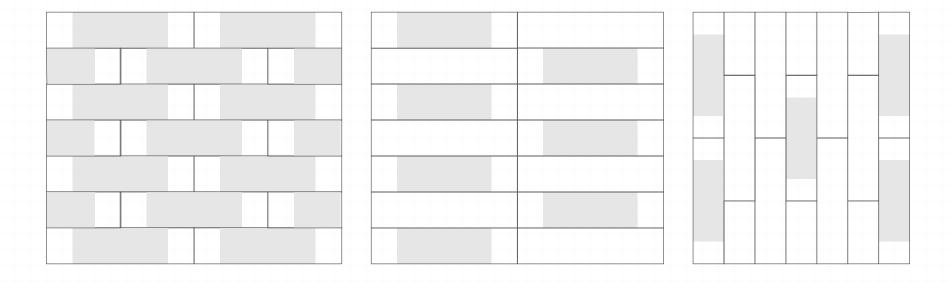




Meticulously crafted with utmost attention to details, the Hump wall panels are the perfect match for people with great taste.









INNOVATIVE SERIES

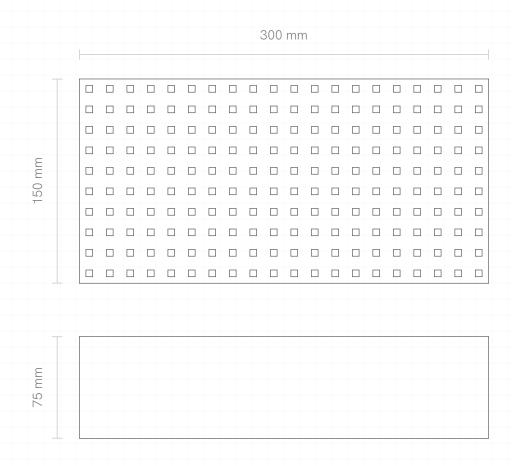
Innovation is at our core. We at Nuance Studio thrive to create some out of the box products with international standard and meticulous craftsmanship. The Innovative Series comes with groundbreaking designer concrete products that are beyond imagination, pushing the limits in architecture.


TRANSLUMIERE
















Nuance Studio's Linea wall panels defies conventional design, presenting a bold and dynamic language that redefines creative expression. This series captures attention, inviting second glances and leaving a lasting impression. With infinite pattern making possibilities the Linea offers two versions:

The Linea and The Linea Reflective.






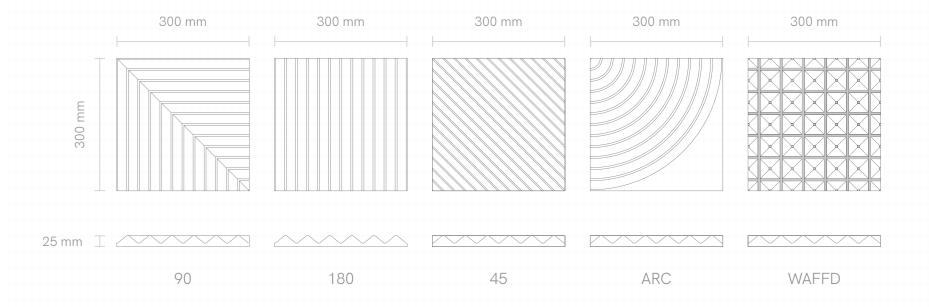



This collection embodies the aesthetic allure of concrete, enhanced by the innovative brilliance of Linea Wallpanels. It offers designers the freedom to craft countless patterns, ranging from simple to intricate, perfectly aligning with their creative vision.

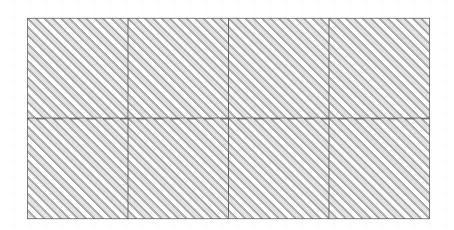
Even in darkness, the reflective innovation astonishes, adding a mesmerizing dimension to any space.

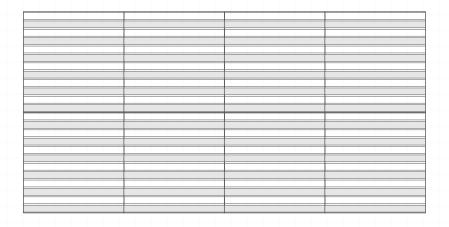


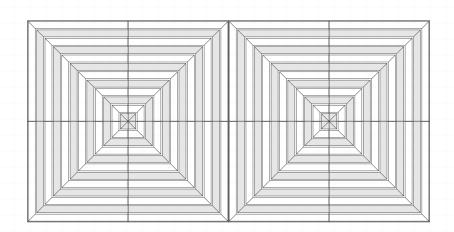





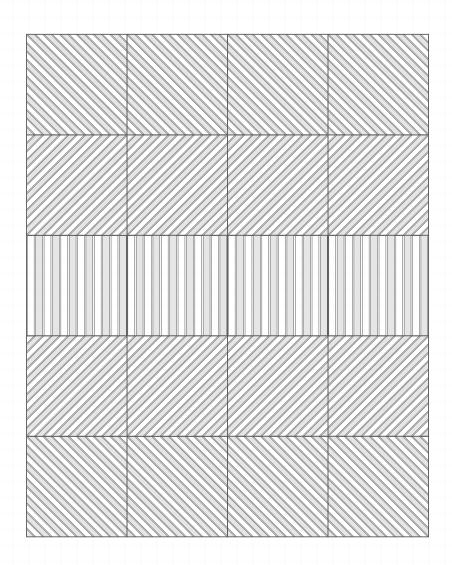






















Megahound elevates this historic design to new heights with an oversized houndstooth pattern that offers a striking three-dimensional perspective. The interplay of contrasting colors beautifully manipulates light, creating a dynamic visual experience that is as captivating as it is sophisticated.



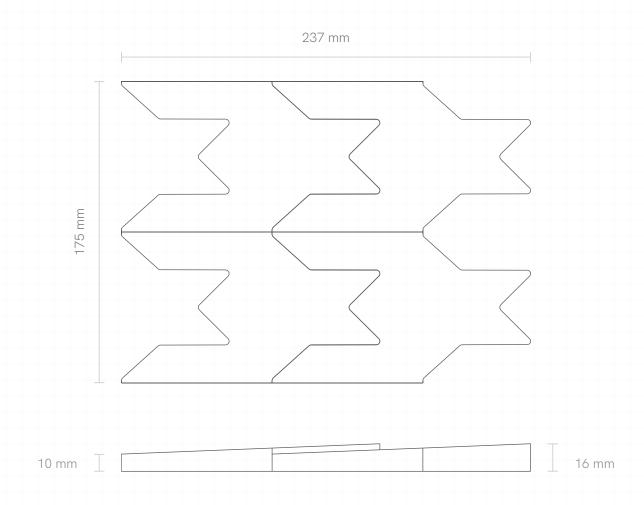


For those driven by a passion for creating timeless designs, it is only fitting to draw inspiration from history's most iconic patterns. Introducing Megahound by Nuance Studio, where the classic houndstooth motif is reimagined into a contemporary masterpiece.


Originating thousands of years ago, the houndstooth pattern has captivated generations with its unique, abstract check design and enduring elegance.


DIMENSIONS


MODULES



INSTALLATION PATTERNS









Discover the exquisite elegance of Wooden Wall Panels by Nuance Studio, where nature's beauty meets sophisticated design. These panels are crafted with meticulous attention to detail, offering a perfect blend of natural warmth and contemporary aesthetics. Each piece showcases the unique grain patterns and rich textures of premium wooden texture captured on concrete, creating an inviting and luxurious atmosphere in any space.





Let the warmth and elegance of the Wooden panels create a lasting impression, embodying the perfect fusion of tradition and modernity.



DIMENSIONS

MODULES





12 mm = _____

ILLUMINAT

Light plays a pivotal role in setting the mood especially indoors.

Considering the need and effectiveness of light integrated wall panels we have developed the Illuminate Series.

The epitome of ambient lighting; Illuminate Series offers the best in class designer wall panels.










Crafted at the intersection of geometric precision and computational creativity, these panels epitomize the essence of parametric design. Each panel is a testament to meticulous craftsmanship, sculpted with algorithmic finesse to seamlessly blend raw natural allure with contemporary architectural finesse.





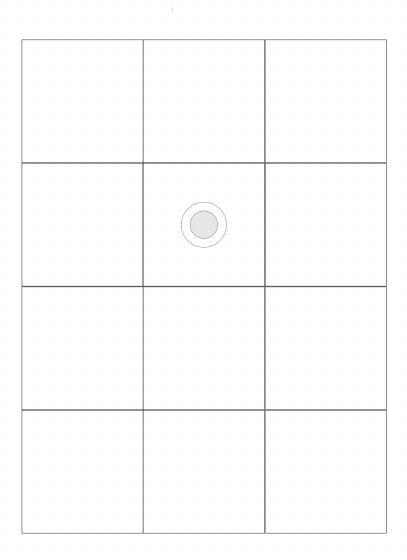
Behold as light dances upon the intricate contours and protuberances, orchestrating a mesmerizing play of shadows and highlights. Every ripple, every curve, whispers tales of elegance and sophistication, making a bold statement in any space.

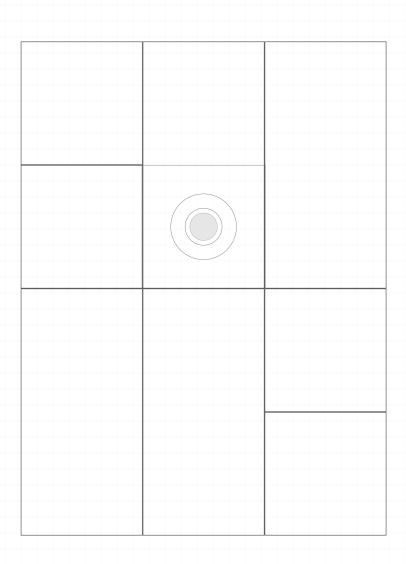
DIMENSIONS


MODULES



INSTALLATION PATTERNS










A paradigm of simplicity and versatility in lighting design. Enhanced with innovative lighting elements, Vertiglow panels offer unparalleled flexibility to create diverse and captivating scenes. Perfect for accent lighting, task lighting, and ambient lighting, these panels provide an effortless solution for designers aiming to craft unique atmospheres in any space.



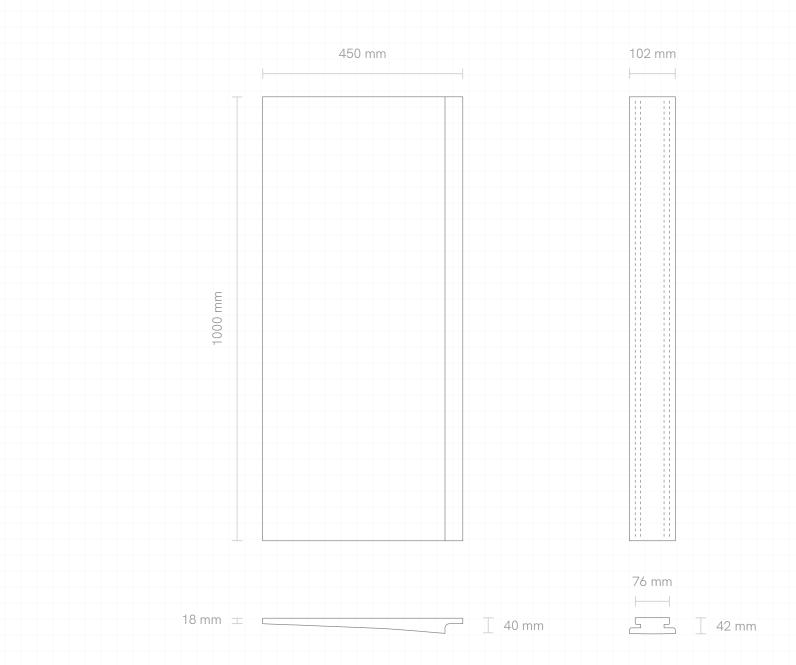




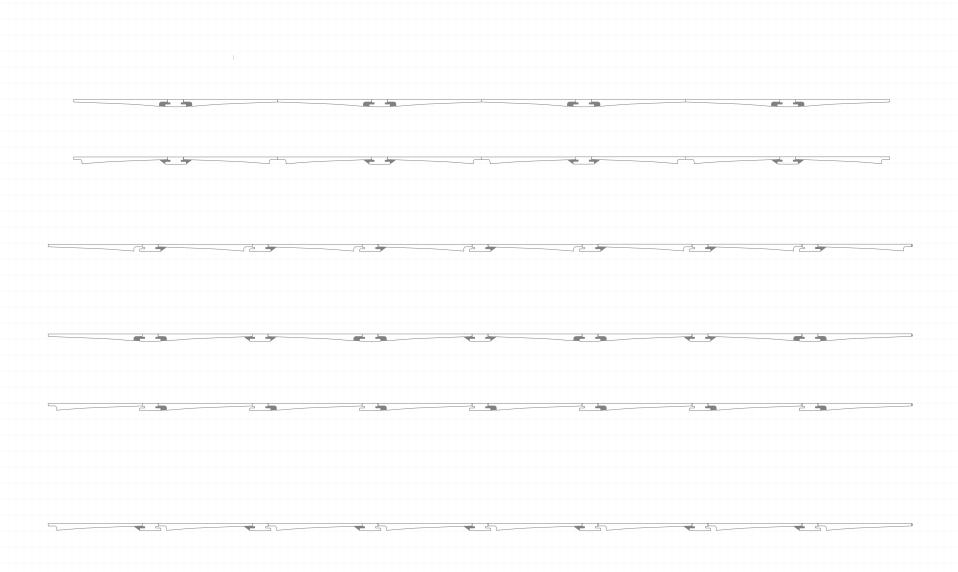
The standout feature of Vertiglow panels is their remarkable versatility. By combining various lighting options, they deliver a wide range of effects, allowing you to tailor the lighting to suit different moods and needs. Whether highlighting architectural features, providing focused task illumination, or setting a soothing ambient glow, Vertiglow panels excel in every application.

DIMENSIONS

MODULES



INSTALLATION PATTERNS



TEXTURES




Natural



Distressed



Travertine



Porous

COLORS



HANDLING AND STORAGE

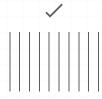




USING FORKLIFTS

Use fork lifts for loading and unloading the crates. Ensure that the crate is well balanced and centered to the fork of the forklift. It is not advisable to stack multiple crates while loading and unloading.





STACKING PANELS

Panels/boxes have to be stacked next to each other, perpendicular to the ground. The longer edge of the panels/boxes should face the ground. The panels should never be stacked horizontally on top of one another.

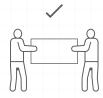
This may damage the panels.



HANDLE WITH CARE

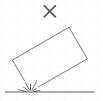
Litheoz panels need to be handled with care. Gloves must be clean, oil and grease can stain the panel surface.





MOVING PANELS

Panels/boxes should be lifted and moved vertically with the longer edge facing the ground. Lifting and moving the panels eith face parallel to the ground may lead to bending and breaking of panels.





STORING PANELS

The panels should be placed on two wooden planks on the ground as shown in the figure. The panels could be damaged if placed directly on the ground. The edges and corners of the panels/boxes should not collide with the floor of the walls while handling, this may damage the panels.



KEEP DRY

Litheoz panels needs to be protected from moisture at the job-site and in long-term storage.

TECHNICAL SPECIFICATIONS

SIZE

Variation of 1% can be expected in the dimension of the Litheoz panels. For appropriate alignment of the panels during installation, use of spacers is highly advised.

THICKNESS

Variation of 10% can be expected in the thickness of the Litheoz panels.

CRACKS

Visible cracks on the panels are considered as defects caused with improper handling while storing or transportation.

Hairline cracks on the panels are not considered to be defects. They are a natural characteristic of the material and do not tamper with the functionality.

These cracks which are developed over the years are minute, surficial and generally not visible to the naked eye.

PINHOLES AND AIR BUBBLES

Concrete naturally has some air trapped in it while manufacturing. The occurrence of hole/bubbles is an inherent attribute of the material. Therefore no panels are imitable.

SMOOTH NATURAL

The Litheoz panels with this texture is one of our most sophisticated yet earthy offerings. You can expect a few small pinholes on the surface of the panel.

This is not considered a defect.



UV Resistant



Water Repellant



Lightweight



Homogenously Pigmented



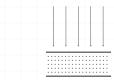
Recycled Materials used in Manufacturing Mix



100% Recyclable



High Flexural Strength



High Compressive Strength



Large Format



Sustainable for Generations



Non Toxic



Mottling Tone Shade Variation V3 Class



Zero VOC



High Density



Varied Color Options

INSTALLATION PROCEDURES

USING ADHESIVE WET & DRY WALL CLADDING

Nuance Studio Concrete Wall Panels can be installed on concrete plastered walls as well dry walls such as plywood and other board partition walls.

Ensure the surface of the wall is as clean and flat as possible on which the panels are being installed. The tiling pattern should be marked on the walls before installing the panels to ensure the right tessellation pattern is achieved. Recommended wall adhesive needs to be used for installing the concrete panels. Different type of adhesives are used to install the concrete panels based on the substrate, height of installation and other factors. Please connect with us for specific details.



Wet Cladding method is used for installing Nuance Studio Concrete Panels on cement plastered walls. \$1 class cement-based adhesives are used in this method. The back of the concrete panels should be primed with a priming liquid polymer before cladding.

DRYWALL CLADDING METHOD

Drywall Cladding method is used for installing Nuance Studio Concrete Panels on substrates such as plywood and other board partitions and walls. Drywall adhesives predominantly have A&B components mixed together without using water.

Drywall application is less dusty and messy by process.





For Wet Cladding and Drywall cladding, same procedure is followed from here on.

While starting installation, completely butter the back of the concrete panel with a very thin layer of adhesive. Apply the tile adhesive on the installation wall and the back of the Concrete Wall Panel using a notched trowel and install the panels as regular practice.

Use of spacers is recommended for installation. The spacer gaps should be filled with superior quality tile grout / sealant where the surface is subjected to moisture and water contact. The tile edges need to be masked using 1" non- marking masking tape before grouting. The marking tape needs to be removed immediately after the grout is applied. The front surface of the Concrete Panels should be kept clean and away from contact of adhesive and grout, as it may permanently stain the surface. In-case of any residue of the adhesive or grout settling on the surface of the panel, the residue should be wiped off and cleaned immediately to avoid any sorts of stains.

The spacer gaps can be left unfilled in interior application for aesthetic reasons.

Spot bonding of the adhesive is absolutely not recommended for any type of installation.

Mechanical clamps along with adhesive is recommended to be used for multilevel and exterior wall panel installations. Mechanical clamps ensure safety of the installation in higher heights and in varied climatic conditions. Please contact the company for more details.



